


⊠ info@jointcharger.com



EVD100/DCFC CE 30KW











Model No.				
AC Input	Voltage Operating Range			
	Voltage			
	Max. Input Amperage			
	Frequency			
	Power factor			
	Efficiency			
DC Output	Maxi Power			
	Voltage Operating Range			
	Max. Amperage			
	Charging Outlet			
Display				
User Authentication				
EV Communication				
Network				
Connectivity				
Operating Temperature				
IP Level				
Cooling				
Operating noise level				
Altitude				
Product Dimensions				
Package Dimensions				

DATASHEET

EVD100/030

3ph/L1, L2, L3, N, PE

400V±10%

45A

50/60Hz

PF≥0.98@Rated load

>94%

30KW

200-1000V

80A

CCS2 with 5m cable

7" touch LCD

Plug & Play / RFID / QR Code

ISO15118 & DIN70121

Ethernet, Wi-Fi, 4G

OCPP1.6J

-30°C ~ 50°C

IP54

Forced Air


≤65dB

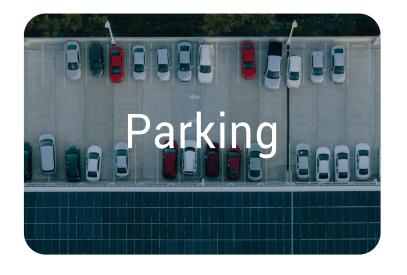
≤2000M

440*677*305mm

580*965*558mm

OCPP 1.6J Connected successfully with 50+ global EVC platforms



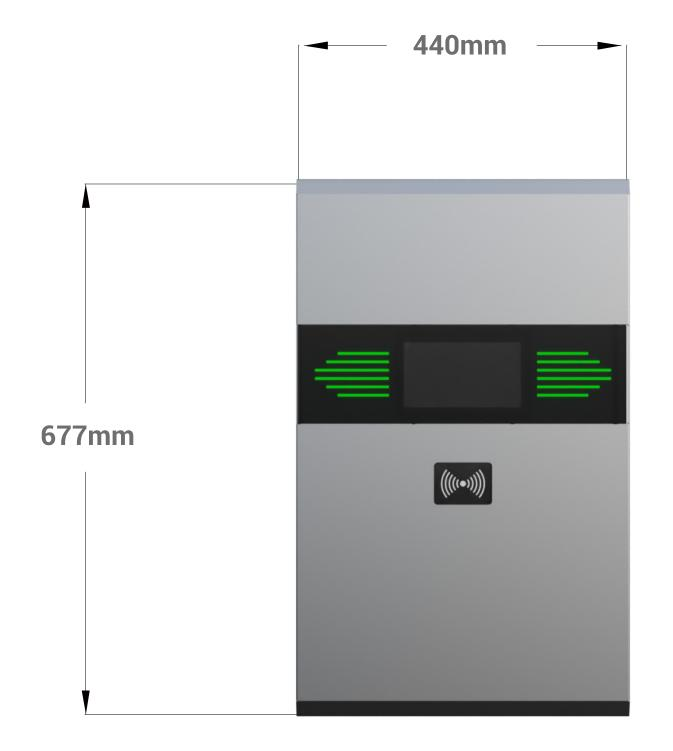












DIMENSIONS





580*965*558mm